WIRE BASKET SOLUTIONS







WIRE BASKET SYSTEMS

A range of Fast Coupling Wire Basket for the simple routing of power and data cables. Strong and simple to install, Wire Basket offers maximum cable ventilation and a high level of resistance to cable movement.

Connection between sections of wire basket is quick and easy thanks to the integral couplers which results in reduced installation times and labour savings.

A unique rippled wire design enhances the product strength and resists flexing.



Fast-Coupling

Fast-Coupling Wire Basket is quick and simple to install:

- Two step mounting: fitting and pressure.
- The couplers at the end of the tray are used as guide in the assembly process.
- · Once the couplers are connected the system offers excellent earth continuity across the joints.







Visit www.marshall-tufflex.com to view our video about Wire Basket installation

Applications

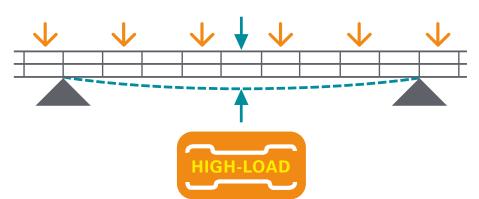
Wire basket can be used in a wide range of environments which require the transport of cables.

- Industrial installations
- Commercial installations
- Solar installations
- Wind farms
- Railways



Rippled design

The unique rippled design of the base of the basket allows for the easy threading of cable ties and increased load capacity with greater resistance to flexing.



Innovative patented design which offers:

- · Greater resistance to flexing
- Greater safe working load
- Excellent aesthetic finish



Useful area


Base width	lth Standard Basket 35mm Height*		Fast Coupling 6	Fast Coupling 65mm Height		Fast Coupling 105mm Height	
	in²	cm²	in²	cm²	in²	cm²	
60	-	-	3.57	23	-	-	
100	4.18	27	7.29	47	-	-	
150	6.51	42	11.63	75	-	-	
200	8.99	58	15.81	102	28.83	186	
300	13.80	89	24.34	157	45.11	291	
400	-	-	32.86	212	61.38	396	
500	-	-	41.39	267	77.66	501	
600	-	-	49.91	322	93.93	606	

^{*}Please note our 35mm wire basket does not have integral couplers

A fast-coupling system allowing sections of wire basket to be simply joined together for super-fast installation using the integral couplers.

- Two heights available; 65mm and 105mm
- · Integral couplers for quick and easy connection in just two steps
- The position of the couplers create a guide making a fast and easy assembly process
- · No tools required
- · Reduced installation time, saving labour costs
- · Strong and lightweight
- · Unique rippled wire design to enhance product strength and resist flexing
- · Maximum cable ventilation and a high level of resistance to cable movement
- Safety edges to prevent cable damage and personal injury
- · Optimal solution for installations that do not require big loads
- Simple manipulations to the wire basket can overcome complicated changes in direction
- · Electro-Zinc finish
- · Corrosion resistance, can be used in harsh environments
- Fire resistant to E90 DIN 4101 section 12





Wire Basket in available in Electro-Zinc as standard.

Finish options: HDG and SST are available but these are subject to minimum quantity orders and longer lead times.

Fast-Coupling Wire Basket 65mm Height

		di	mensions (n	nm)		
code	description	width	height	length	pack	
MT2/7389	60 x 65mm	60	65	3000	2 x 3m	Ü
MT2/7248	100 x 65mm	100	65	3000	2 x 3m	Ļ
MT2/7249	150 x 65mm	150	65	3000	2 x 3m	Ļ
MT2/7250	200 x 65mm	200	65	3000	2 x 3m	
MT2/7251	300 x 65mm	300	65	3000	2 x 3m	ĹJ
MT2/7394	400 x 65mm	400	65	3000	2 x 3m	
MT2/7395	500 x 65mm	500	65	3000	2 x 3m	Ĺ
MT2/7396	600 x 65mm	600	65	3000	2 x 3m	L



Fast-Coupling Wire Basket 105mm Height

dimensions (mm)						
code	description	width	height	length	pack	
MT2/7397	200 x 105mm	200	105	3000	2 x 3m	Ļ.,
MT2/7398	300 x 105mm	300	105	3000	2 x 3m	Ļi
MT2/7399	400 x 105mm	400	105	3000	2 x 3m	<u> </u>
MT2/7400	500 x 105mm	500	105	3000	2 x 3m	Ĺ
MT2/7401	600 x 105mm	600	105	3000	2 x 3m	L



- · Cover eliminates dirt and dust build-up on cable
- Provides physical protection for cables
- · Galvanised Steel finish
- To mount the cover no accessories are needed fixed by pressure

Wire Basket Cover

		dimer	nsions (mm)		
code	description	width	length	weight (kg)	pack
MT2/1312	Cover 100mm	102	3000	0.55	2 x 3m
MT2/1313	Cover 150mm	152	3000	0.76	2 x 3m
MT2/1314	Cover 200mm	202	3000	0.98	2 x 3m
MT2/1316	Cover 300mm	302	3000	1.55	2 x 3m
MT2/1317	Cover 400mm	402	2000	2.19	2 x 2m
MT2/1318	Cover 500mm	502	2000	3.11	2 x 2m
MT2/1319	Cover 600mm	602	2000	3.95	2 x 2m

An innovative wire basket solution to accommodate high cable loads.

- · High cable capacity
- Maximum cable ventilation and a high level of resistance to cable movement
- Ripple design offers greater resistance to flexing
- Greater safe working load
- Excellent aesthetic finish
- · Assemble using our range of Fast Fix Clip on couplers - no bolts required
- 35mm height
- · Compatible with the full range of accessories



Standard finish

ΕZ

EZ: Electro-Zinc

Wire Basket in available in Electro-Zinc as standard.

Finish options: HDG and SST are available but these are subject to minimum quantity orders and longer lead times.



Standard Wire Basket 35mm Height

	dimensions (mm)					
code	description	width	height	length	pack	
MT2/3616	100 x 35mm	100	35	3000	2 x 3m	Ü
MT2/3617	150 x 35mm	150	35	3000	2 x 3m	Ļ
MT2/3618	200 x 35mm	200	35	3000	2 x 3m	i,
MT2/3619	300 x 35mm	300	35	3000	2 x 3m	Ĺ









Fast fix clip on coupler - 35mm

code	pack
MT2/7271	50

Basket connector bolt

code	pack
MT2/4364	10









Basket connector bracket

code	pack
MT2/4919	10

Nut and bolt

code	pack
MT2/4362	10







Ceiling support plate

code	pack
MT2/2064	10

Please note these are sold in singles; two are needed for fittings as per the image. Nut and bolt are not supplied.

Wall bracket support plate

code	pack
MT2/0355	10









Conduit feed plate

MT2/0256	pack
code	nack

Aperture: 1 x 21mm, 1 x 25.5mm, 1 x 32.5mm

Universal box plate

code	description	pack
MT2/0358	Large universal box plate	4
MT2/0359	Small universal box plate	8









Side support clip 65mm

code	pack
MT2/0360	10

Cable drop out plate

code	pack
MT2/6451	1



Bend	connector	bolt
------	-----------	------

code	pack
MT2/5059	1



Side support clip

code	pack
MT2/5724	1

Accepts 10mm mounting stud









Floor bracket

- 10 01 01010101	
code	pack
MT2/5590	1



code	pack
MT2/5906	1





Multi-urilori joint	
code	pack
MT2/0357	1



Cutting tool

MT2/5066	1
code	pack
- · J · · ·	





Spray paint 96% zinc	
code	pack
MT2/7224	1





Clip to secure basket to strut

MT2/1028/	10
code	pack









Variable support bracket

code	pack
MT2/6477	10



code	pack
MT2/3397	10 x 1m



M8 nut	
code	pack
MT2/0338	10





Earth bonding connector		
code	pack	
MT2/6797	10	



Self fixing dividing fillet

code	description	pack
MT2/3476	35mm	10 x 3m
MT2/2066	60mm	10 x 3m
MT2/3478	100mm	10 x 3m

Attaches to wire basket using self fixing clip



Bracket for coxec wire backet	
code	pack
MT2/7304	1



Fast fix wall bracket

code	description	pack
MT2/7230	Fast fix wall bracket 100mm	1
MT2/7231	Fast fix wall bracket 150mm	1
MT2/7232	Fast fix wall bracket 200mm	1
MT2/7233	Fast fix wall bracket 300mm	1
MT2/7234	Fast fix wall bracket 400mm	1



Wall bracket supporting piece

code MT2/6240	
MT2/6240	1



Fast fix ceiling bracket

code	description	pack
MT2/7235	Fast fix ceiling bracket 100mm	1
MT2/7236	Fast fix ceiling bracket 150mm	1
MT2/7237	Fast fix ceiling bracket 200mm	1
MT2/7238	Fast fix ceiling bracket 300mm	1



code	description	pack
MT2/3630	Fast fix suspension frame 100mm	1
MT2/1073	Fast fix suspension frame 150mm	1
MT2/1074	Fast fix suspension frame 200mm	1
MT2/1076	Fast fix suspension frame 300mm	1
MT2/3629	Fast fix suspension frame 400mm	1
MT2/1077	Fast fix suspension frame 500mm	1
MT2/5941	Fast fix suspension frame 600mm	1



Support strut leg

code	leg height	pack
MT2/5602	142mm	1

Case Study

Wire Basket 'flies in' at new-build Kent school

School projects are under pressure to finish on time and in budget - two major factors that can be aided by Fast-Coupling Wire Basket, an extremely quick installation solution for cable management. Installed by M&S Electrical at the new St George's C of E Primary School in Thanet, Kent, the Fast-Coupling Wire Basket System boasts a connection time of just four seconds.

"I can vouch for the Fast-Coupling Wire Basket System's installation speeds," said Colin Gunn, Contracts Manager for M&S Electrical (UK) Limited. "It was amazing how quickly it fitted together.

Our crew had never used it before but got the hang of it straight away - the stuff flew in! "The system was perfect for this job - the time on-site it saved was significant. Where I can, I will always use it in the future, other solutions on the market just don't compare," concluded Mr Gunn.

With no tools required and featuring an integral push-fit coupling, install times are further cut thanks to the ease with which complicated changes in direction can be overcome simply by manipulating the wire basket during fitting.

Approximately 300 lengths of Fast-Coupling Wire Basket system have been installed at St George's to transport power cables along hall ways and to classrooms.



"The system was perfect for this job – the time on-site it saved was significant."

Colin Gunn, M&S Electrical (UK) Limited



Wire Basket Cablelay is laid within lengths of wire basket or tray to protect cables from protrusions, sharp edges, rough surfaces and kinking ridges thus maintaining the integrity of the data cables which lay on top.

Damaged cabling considerably slows down system performance, causes loss of data and costs hours of additional work time. Our Cablelay products are designed to minimise the risk of damage often caused during installation and protects the cabling for the lifetime of the system.

Cablelay Matting

- A lightweight and flexible 6mm thick mat supplied on rolls for quick and easy installation.
- Class 0 fire standard to meet Building Regulations for England and Wales
- Rolls are joined using Cablelay tape which maintains the Fire Standard and prevents joint movement

Cablelay Rigid

- A 3mm thick compressed foam sheet that is lightweight, strong and flexible and available in a variety of widths to suit your wire basket installation.
- · LS0H (low smoke and halogen free)
- Cablelay Rigid conforms to Class 1 (British Standards test 476 part 7)
- · Available in a wide range of widths (60mm to 600mm)



Cablelay Matting Meets Building Regulations

Quality assurance and health and safety issues are becoming increasingly more important, Class 0 Cablelay has an excellent fire safety performance complying with Building Regulations by passing both BS476 parts 6 and 7 for fire propagation and surface spread of flames.



Cablelay Matting Class 0

code	width	pack
WBM0660	60mm	1 x 30m
WBM06100	100mm	1 x 30m
WBM06150	150mm	1 x 30m
WBM06200	200mm	1 x 30m
WBM06300	300mm	1 x 30m
WBM06400	400mm	1 x 30m
WBM06500	500mm	1 x 30m



Cablelay Rigid (LS0H)

code	width	pack
WBMR360	60mm	10 x 1.2m
WBMR3100	100mm	10 x 1.2m
WBMR3150	150mm	10 x 1.2m
WBMR3200	200mm	10 x 1.2m
WBMR3300	300mm	10 x 1.2m
WBMR3400	400mm	10 x 1.2m
WBMR3500	500mm	10 x 1.2m
WBMR3600	600mm	10 x 1.2m



Cablelay Tape

WBMLT	LS0H	1 x 15m rol
WBMOT	Class 0	1 x 15m rol
code	description	pack



Cutting Tool

code	pack
WBMCT	1

Material

Electrogalvanised (ELECTROZINC/EZ)

A steel base coated with a zinc layer by electrolysis, by means of submerging the lengths in a bath composed of a zinc solution, in accordance with BS EN ISO 2081. Depending on the type of zinc layer, it shall have a different degree of protection on the steel, avoiding corrosion and enhancing the visual appearance of the length. This treatment is carried out once the length has been formed. The IEC 61537 Standard classifies the degree of resistance to corrosion of the system's components depending on the steel's electrolytic covering, belonging to Class 1 those with a minimum thickness of 5µm and to Class 2 those of 12µm. Marshall-Tufflex uses Class 2 as its standard material in order to guarantee the quality of its products against corrosion. This treatment is used in dry environments free of pollutants.

Hot Dip Galvanised Steel (HDG) Non-standard material

Laminated or rust removed galvanised after forming steel according to BS EN ISO 1461 Standard. The steel's protection is covered by a zinc coating which varies depending on the steel's thickness, offering a uniform covering. The zinc coating's thickness depends on the thickness of the base material. The IEC 61537 Standard classifies the resistance against corrosion of these galvanised steels as Class 5 for the covering of 45µm, Class 6 for 55µm, Class 7 for 70µm and Class 8 for 85µm. Hot dip galvanised steel is used in humid environments, granting a high protection during adverse atmospheric situations, light chemical situations, light marine situations and urban situations.

Stainless Steel AISI 316 (I316) Non-standard material

Denominated 14401 according to the numerical classification established by the BS EN 10088 Standard. Steel's protection happens due to the great affinity which metals such as chromium have with oxygen, which gives place to the creation of a protective chromium oxide layer which avoids the corrosion of iron. Type I316 stainless steels are similar to type 1304, but they contain a 2.5% of molybdenum which confers it a greater resistance to localised corrosion. It is ideal for use in very corrosive environments, even at high temperatures. Under special conditions, and always under order, there is the possibility of conducting a passivation process. Passivation is a treatment which enhances stainless steel's protection against corrosion by means of forming a relatively inert film on the surface of a material which protects it against the action of external agents. The passivation

film or layer does not allow these agents to interact, reducing or stopping the chemical reaction from happening.

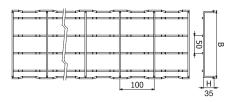
IEC 61537 Standard classifies this steel's resistance to corrosion as Class 9B without the passivation treatment and as Class 9D with the passivation treatment. Stainless Steel AISI 316L, denominated 14401 according to the numerical classification established by the

14401 according to the numerical classification established by the BS EN 10088 Standard has the same characteristics regarding corrosion as steel AISI 316, but offers a higher degree of welding and easier forming of the lengths with a thickness of more than 6mm.

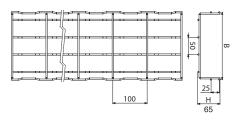
Dimensions

Height 35mm


Standard Wire Basket



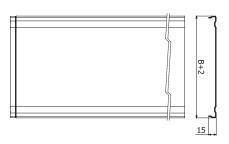
Height 65mm



Height 105mm



Cover



Working temperature

	Minimum working temperature	Maxiumum working temperature	According to Standard
Standard Wire Basket 35mm	-50°C	+150°C	IEC 61537
Fast-Coupling Wire Basket 65mm	-50°C	+150°C	IEC 61537
Fast-Coupling Wire Basket 105mm	-50°C	+150°C	IEC 61537

12 | Technical information

Resistance to corrosion

Atmospheric corrosion

Atmospheric corrosion happens when metal is exposed to liquids, solids or gases, Humidity, salt corrosive gases and dirt are its main factors. Atmospheric corrosion takes place in open air conditions, areas with poor ventilation and marine environments.

Saline corrosion happens when a metallic surface is exposed to different saline concentration levels forming a galvanic pile. At times where the surface is exposed to the lowest degree of saline concentration this will then behave as an anode for the corrosion to take place.

Chemical corrosion

Chemical corrosion happens when metal is directly exposed to chemical solutions. Depending on the concentration of the solution, contact time, cleaning frequency and ambient temperature the level of corrosion will be higher or lower.

Galvanic corrosion

Galvanic corrosion is the most common type of corrosion, and happens when two different metals are in contact with one another. When two different metals come into contact a small galvanic par is created, as one metal acts as an anode the other acts as a cathode. The metal with the most negative reduction potential shall oxidise whilst the metal with the most positive charge shall have less corrosion.

Storage conditions

The product must be stored in a dry and well ventilated area. The product must not be stored outside even in low humidity conditions.

Free base area

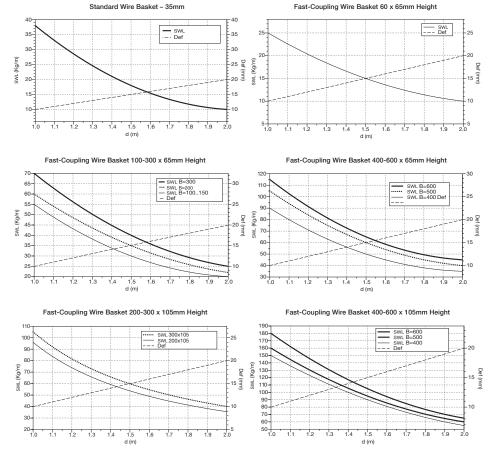
Base size	Classification	Free base area
60	Z	More than 90%
100	Υ	Over 80% and up to 90%
150	Υ	Over 80% and up to 90%
200	Υ	Over 80% and up to 90%
300	Υ	Over 80% and up to 90%
400	Υ	Over 80% and up to 90%
500	Υ	Over 80% and up to 90%
600	Υ	Over 80% and up to 90%

To show the installation designer the level of ventilation allowed for the cable tray, the IEC 61537 standard established that the manufacturer has to inform of the percentage of the base 'free' (without material, in solid cable trays this means the "degree of perforation").

Safe working load (SWL)

The safe working load (SWL) is the maximum load which can be applied during normal use, without danger. Therefore, the workload shall always be less than the SWL.

The SWL of our products are calculated in accordance with IEC 61537. For any further information contact our Technical Team in +44 (0)1424 856688.



Cable capacities

• All calculations allow for a 45% space factor.

As there can be differences between data cable sizes, Marshall-Tufflex recommend that cable dimensions are confirmed with the manufacturing company.

Basket Width	35m	m Standard E	asket	65mm Fa	st-coupling W	ire Basket	105mm Fa	st-coupling V	/ire Basket
(mm)	Without Matting	Flexible Matting	Rigid Matting	No Cablelay	With Cablelay Matting	With Cablelay Ridgid	No Cablelay	With Cablelay Matting	With Cablelay Ridgid
Data Cable: Ø5.5									
60	-	-	-	43	39	41	-	-	-
100	51	42	46	89	80	84	-	-	-
150	79	65	72	142	127	134	-	-	-
200	109	89	99	193	173	183	365	345	355
300	-	-	-	297	266	281	562	531	546
400	-	-	-	401	358	380	759	716	738
500	-	-	-	505	451	478	956	902	929
600	-	-	-	609	544	577	1153	1088	1120
Data Cable: Ø6n	nm								
60	-	-	-	36	33	34	-	-	-
100	42	35	39	74	67	71	-	-	-
150	66	54	60	119	107	113	-	-	-
200	92	75	83	162	145	153	307	290	298
300	-	-	-	249	223	236	472	446	459
400	-	-	-	337	301	319	638	602	620
500	-	-	-	424	379	402	803	758	781
600	-	-	-	512	457	485	969	914	941
Data Cable: Ø6.5	5mm								
60	-	-	-	31	28	29	-	-	-
100	36	30	33	63	57	60	-	-	-
150	56	46	51	101	91	96	-	-	-
200	78	64	71	138	124	131	261	247	254
300	-	-	-	212	190	201	402	380	391
400	-	-	-	287	256	272	543	513	528
500	-	-	-	362	323	342	684	646	665
600	-	-	-	436	389	413	825	779	802
Data Cable: Ø7n	nm								
60	-	-	-	26	24	25	-	-	-
100	31	26	28	54	49	52	-	-	-
150	49	40	44	87	78	83	-	-	-
200	67	55	61	119	106	113	225	213	219
300	-	-	-	183	164	173	347	327	337
400	-	-	-	247	221	234	468	442	455
500	-	-	-	312	278	295	590	557	573
600	-	-	-	376	336	356	712	671	691
Data Cable: Ø8.4	lmm								
60	-	-	-	18	16	17	-	-	-
100	21	18	20	38	34	36	-	-	-
150	34	28	31	60	54	57	-	-	-
200	47	38	42	82	74	78	156	148	152
300	-	-	-	127	114	120	241	227	234
400	-	-	-	172	153	163	325	307	316
500	-	-	-	216	193	205	410	386	398
600	-	-	-	261	233	247	494	466	480

Load table

Find out the load capacity of all our wire baskets. We recommend that you plan for extra space in cable pathways during the initial installation to allow capacity for future cable additions.

For spacing factors please refer to current Wiring Regulations BS 7671:2008 and all current amendments.

MT Code	Description	Weight kg/m
MT2/3616	Standard 100x35mm	0.55
MT2/3617	Standard 150x35mm	0.69
MT2/3618	Standard 200x35mm	0.83
MT2/3619	Standard 300x35mm	1.18
MT2/7389	Fast coupling 60x65mm	0.54
MT2/7248	Fast coupling 100x65mm	0.79
MT2/7249	Fast coupling 150x65mm	0.84
MT2/7250	Fast coupling 200x65mm	1.09
MT2/7251	Fast coupling 300x65mm	1.60
MT2/7394	Fast coupling 400x65mm	1.94
MT2/7395	Fast coupling 500x65mm	2.72
MT2/7396	Fast coupling 600x65mm	3.13
MT2/7397	Fast coupling 200x105mm	1.59
MT2/7398	Fast coupling 300x105mm	1.93
MT2/7399	Fast coupling 400x105mm	2.71
MT2/7400	Fast coupling 500x105mm	3.12
MT2/7401	Fast coupling 600x105mm	3.53

14 | Technical information

EMC and data

It is recommended to separate power and data circuits by a minimum of 20cm. (EN 50174-2)

Where power and data circuits must cross, this must be done at 90 degrees.

Wire Basket systems without electrical continuity do not protect against electromagnetic fields. Make sure electrical continuity is preserved by using the appropriate earth bonding accessories.

Electrical continuity

Our Fast-Coupling Wire Basket conforms to IEC 61537. The wire mesh basket has an impedance lower than:

- \bigcirc 50m Ω across the joint
- 5mΩ per metre in a straight section

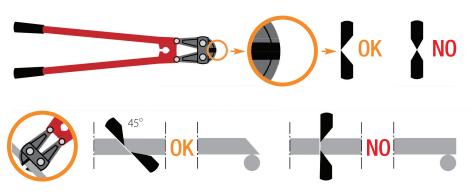
Fire resistance

Marshall-Tufflex and Basor Electric certifies that the wire basket installed with the below mentioned characteristics complies with Class E90 of function maintenances, in accordance with Standard DIN 4102, Section 12.

This system incorporates Standard Wire Basket with a height of 65mm. This system uses Fast Fix Wall Bracket supports fixed to the wall and reinforced on the ceiling using the Variable Support Bracket, M8 Threaded Rod and M8 Nut on one side, as per the below image.

Cutting

Always use asymmetrical cut wire cutters. Cut as close as you can to where horizontal and vertical rods cross each other, as shown.

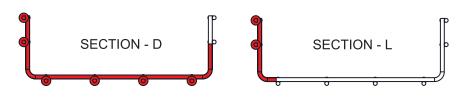



We recommend always placing the basket on a flat surface to make the cuts.

Wire gauge:

100mm - 200mm Width = 4.0mm 300mm - 400mm Width = 4.3mm 500mm - 600mm Width = 4.6mm

The below drawings show in red the section cuts that are needed for the bends, tees and changing levels as explained in the Installation section on pages 256-257.

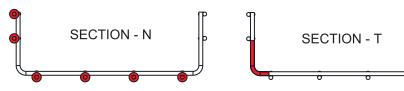




The distance between supports is of 1.2m and the maximum load is of 10kg/m. The system may have one or two levels.

Earth bonding

For earth bonding requirements please refer to the current Wiring Regulations BS 7671:2008 and all current amendments.

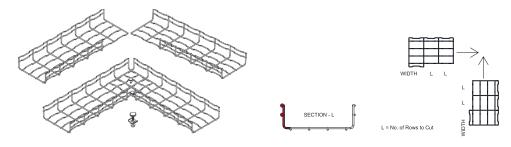




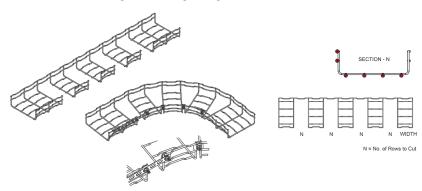
Installation

The following drawings show in red the sections that should be removed to make the associated join or bend.

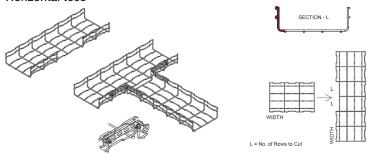
Horizontal bend from two straight sections



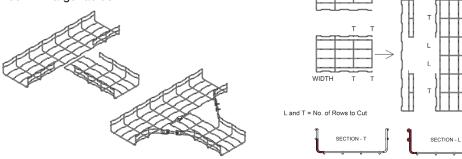
Horizontal bends long radius - right angle



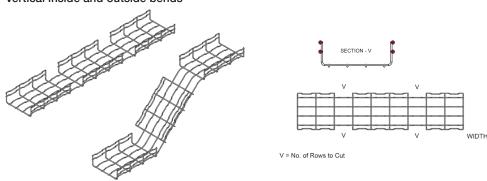
Horizontal tees



Tee with large radius

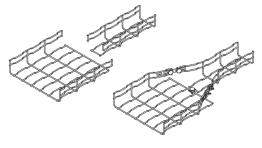


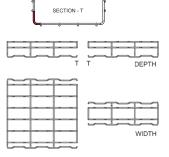
Vertical inside and outside bends



14 | Technical information

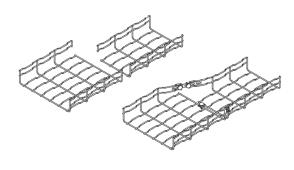
Reducers straight

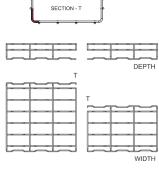




T = No. of Rows to Cut

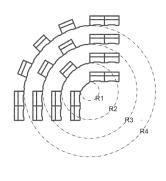
Reducers left or right



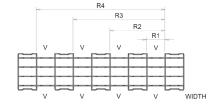


T = No. of Rows to Cut

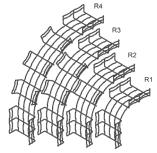
Vertical bends







V = No. of Rows to Cut



Radius	Radius diameter	Number of rows that will need to be cut
R1	64mm	1 row
R2	190mm	2 rows
R3	320mm	3 rows
R4	445mm	4 rows

INTERNATIONAL DISTRIBUTORS

We distribute our cable management products to over 40 countries worldwide and welcome the opportunity to discuss any projects or requirements you may have. Below are the details of our main distributors around the world.



Bahrain Amad Baeed Electrical W.L.L +973 1745 6590 sales@amadbaeed.com

www.amadbaeed.com



Cyprus Andrews Electrical +357 2249 0278 a.y@andrewselectrical.com.cv www.andrewselectrical.net



Egypt Light Import Establishment +20 22291 1099 info@lightegy.com www.lightegy.com



Gibraltar A.J.Sheriff Electrical +350 2006 1561 info@ajsheriffelectrical.com www.ajsheriffelectrical.com



India Vector Projects (I) Pvt. Ltd. +91 226769 3312 gopi@vectorprojectsindia.com www.vectorprojectsindia.com



Kuwait Al-Dhow Engineering +965 2291 5440 zoheb@al-dhow.com www.al-dhow.com



Libya Gamma Ltd +218 21444 1653 moser@gamma.com.lv



Malaysia Originex Electric Sdn Bhd +60 37847 6882 koo@originex.com www.originex.com



Malta Calleja +356 2144 0341 info@calleia.com.mt www.calleja.com.mt



New Zealand Ellis & Co Ltd +64 09570 5267 info@ellis.co.nz www.ellis.co.nz



Northern Ireland Core Electrical Ltd +44 28 900 200 66 info@coreelectrical.com www.coreelectrical.com



Qatar Mannai Trading Co. WLL +974 4455 8888 info@mannai.com.ga www.mannai.com



Republic of Ireland Core Electrical Ltd +353 1453 7033 info@coreelectrical.ie www.coreelectrical.com



Russia ICS Group +7 495720 4900 ics@icsgroup.ru www.icsgroup.ru



Saudi Arabia HAWA Trading Est - Al-Khobar +966 13 864 1464 farid@hawatrade.com www.hawatrade.com



Saudi Arabia HAWA Trading Est - Jeddah +966 12 663 1268 hawajeddah@hawatrade.com www.hawatrade.com



Sri Lanka Bianco (Pvt) Ltd +94 250 7252 bianco@sltnet.lk www.bianco.lk



UAE Titan GT FZC +971 6740 6689 marshall-tufflex@titanuae.com www.titanuae.com



If you would like to discuss distribution of our products worldwide, please email international@marshall-tufflex.com or telephone +44 (0)1424 856652



Marshall-Tufflex Ltd

Churchfields Industrial Estate Hastings East Sussex TN38 9PU United Kingdom **T** +44 (0)1424 856600

F +44 (0)1424 856611

E sales@marshall-tufflex.com

www.marshall-tufflex.com

Technical Hotline:

+44 (0)1424 856688



Collect your order from our branches:

London (E17 6DJ) Manchester (M26 1GG) Hastings (TN38 9NU)

Republic of Ireland distributor

Core Electrical Ltd 17b Goldenbridge Industrial Estate Tyrconnell Road, Inchicore Dublin 8, D08 WD50

T +353 (0)1453 7033

F +353 (0)1453 8911

Northern Ireland distributor

Core Electrical Ltd Unit 4 Duncrue Industrial Park Duncrue Road Belfast, BT3 9BP

T +44 (0)28 900 200 66 **F** +44 (0)28 900 213 08

In pursuance of our policy of continued product improvement Marshall-Tufflex reserve the right to change the design or specification of its products without notification.

